OA isn't the end of the road

AN EXPLANATION



Nothing can cure OA, but there are things you can do to relieve pain and stay active:

Maintain a healthy weight

Keep active with low impact excercise (cycling, swimming, or walking)

Strengthening exercises (Isotonic and Isometric) with and without joint movement

Eroded cartilage may cause bones to scrape painfully against each other and with a low concentration of hyaluronic acid, synovial fluid is less able to protect the knee and bone spurs can form. The addition of SUPARTZ FX helps relieve pain and restore mobility.





Effective and affordable osteoarthritis knee pain relief that helps you stay active.

Learn more at SUPARTZ.com

SUPARTZ FX

References

1. RPT-000308. 2. Sun SF, Hsu CW, Hwang CW, et al. Hyaluronate improves pain, physical function and balance in the geriatric osteoarthritic knee; a 6-month follow-up study using clinical tests, Osteoarthritis Cartilage, 2006;14(7):696-701, 3. Puhl W. Bernau A, Greiling H, et al. Intra-articular sodium hyaluronate in osteoarthritis of the blind, randomized, multicenter, parallel group study of the effectiveness and tolerand of intra-articular hyaluronan in osteoarthritis of the knee. J. Rheumatol. 2004: 31(4):775-782. 5. Strand V, Conaghan PG, Lohmander LS, et al. An integrated analysis of five double-blind, randomized controlled trials evaluating the safety and efficacy of a hyaluronan product for intra-articular injection in osteoarthritis of the knee Osteoarthritis Cartilage, 2006;14:859-866, 6, Bannuru RR, Schmid CH, Kent DM, et al. Comparative Effectiveness of Pharmacologic Interventions for Knee Osteoarthritis 7. SUPARTZ FX [Package Insert]. Durham, NC: Bioventus LLC; 2012. 8. DOF 12000 29. 9. PMA P980044/S024. 10. Altman R. Lim S. Steen RG. Dasa V. Intra-articular hyaluronic acid delays total knee replacement (TKR) in patients with knee OA: evidence from a large U.S. health claims database. OARSI poster 674. Osteoarthritis Cartilage. 2015;23(2):A403.

SUPARTZ FX is indicated for treatment of pain in osteoarthritis (OA) of the knee in patients who have failed to respond adequately to conservative non-pharmacologic therapy and simple analgesics, e.g., acetaminophen.

You should not use SUPARTZ FX if you have infections or skin diseases at the injection site or allergies to poultry products. SUPARTZ FX is not approved for pregnant or nursing women, or children. Risks can include general knee pain, warmth and redness or pain at the injection site. Full prescribing information can be found in product labeling, at www.SupartzFX.com or by contacting customer service at 1-800-836-4080.



Active Healing Through Orthobiologics

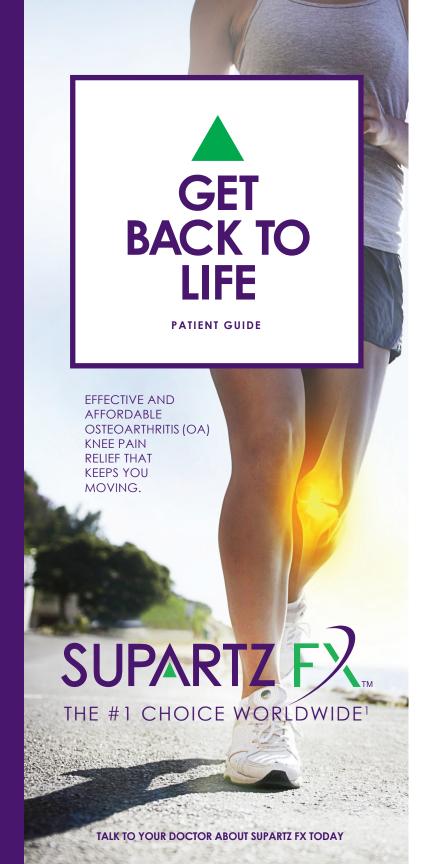
Bioventus LLC, 4721 Emperor Blvd, Suite 100 Durham, NC 27703 Customer Service: 919-474-6700 • toll-free 800-396-4325 www.BioventusGlobal.com • www.SupartzFX.com

SUPARTZ FX is a trademark of Seikagaku Corp.

Bioventus and the Bioventus logo are trademarks of Bioventus LLC.

All other trademarks are the properties of their respective companies.

© 2015 Bioventus LLC 07/15 SMK-001424





AN EXPLANATION

Osteoarthritis (OA) of the knee is linked with a low level of hyaluronic acid, or HA, in the synovial fluid that cushions your knee. In more severe OA, the bones of your knee begin to rub against each other, causing erosion, bone spurs, and pain.



Normal cartilage provides a smooth surface so bones can move easily. A high concentration of hyaluronic acid in synovial fluid cushions and lubricates the knee joint.



Active Healing Through Orthobiologics


SUPARTZ FX

Proven therapy to keep you moving.

SUPARTZ FX is a non-surgical injection therapy that relieves pain in people with knee osteoarthritis. The solution is made of highly purified, sodium hyaluronate (hyaluronic acid or HA). HA is a natural chemical found in your body in joint tissues and synovial fluid that fills your joints. Your body's own HA acts like a lubricant and shock absorber in synovial fluid of a healthy joint.

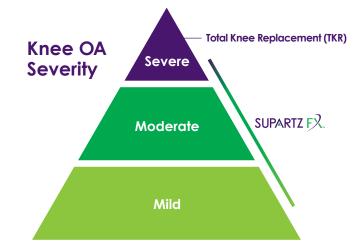
Osteoarthritis degrades the quality of synovial fluid. SUPARTZ FX therapy adds highly purified HA to your knee, relieving pain²⁻⁵ and helping with stiffness^{1,5}, which can help you return to daily activity.

SUPARTZ FX therapy can work for you.



SUPARTZ FX THERAPY IS SAFE, EVEN WHEN REPEATED^{5,7}

MORE THAN 300 MILLION INJECTIONS WORLDWIDE⁸





Patients with mild to moderate OA knee pain may benefit from earlier treatment with SUPARTZ FX.

Manage knee OA as a chronic condition, and stay active as long as possible. Knee OA pain relief may start after the first SUPARTZ FX injection and can last up to 6 months.^{2,3} SUPARTZ FX can safely be repeated as desired.⁹

Postpone wear and tear.

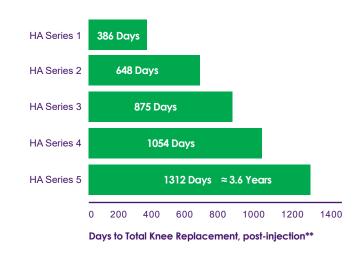
Take care of your original equipment. SUPARTZ FX may help keep your knee in working order longer before you need new parts. HA, including SUPARTZ FX, can be an effective bridge for patients considering total knee replacement.¹⁰

3/5 Injection Therapy Solution

Flexible Dosing

5-injection regimen; some patients may improve with as few as 3 injections.⁷

Each subsequent series* of HA injections extended the total time to TKR¹⁰:



^{*}A "series" is defined as a treatment regimen as indicated on each HA product IFU. The analysis was performed on the HA class, not individual products.



Are you a candidate for SUPARTZ FX therapy?

SUPARTZ FX therapy could be right for you if:

Your knee pain is due to OA

You are not getting adequate OA knee pain relief from weight loss and/or physical therapy

You are also not getting adequate OA knee pain relief from pain medications, such as:

- Ibuprofen (e.g., Advil®)
- Acetaminophen (e.g., Tylenol®)
- Naproxen sodium (e.g., Aleve®)

If you meet these criteria and pain medications haven't worked, ask your doctor about SUPARTZ FX!

Who should NOT have SUPARTZ FX therapy?

- Patients who are allergic to avian (bird) proteins, feathers, or egg products
- Patients who have infections or skin diseases in the area the injection will be given
- Patients who have had any previous allergic reactions to SUPARTZ FX therapy

^{**} Median time to TKP 50th percentile

[†]Based on effect sizes for pain at 3 months; statistically significant in comparison to acetaminophen, celecoxib, and naproxen