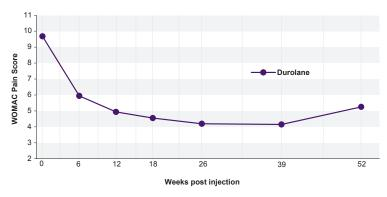


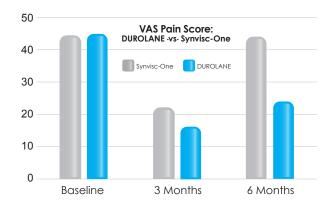
More powerful lasting pain relief versus methyl prednisolone acetate (MPA)¹

- DUROLANE is as effective as MPA at 6 weeks for WOMAC pain score
- **DUROLANE** demonstrates enhanced efficacy with the second injection
- DUROLANE can be given following a steroid injection



DUROLANE – Long lasting up to 12 months¹

- 31 patients from the **DUROLANE** group chose not to receive a 2nd injection at 26 weeks
- Patients maintained improvement in pain relief from baseline over a 12 month period
- Their responder rate was 50% at 1 year



More powerful lasting pain relief versus Synvisc-One³

- **DUROLANE** showed a significantly greater reduction in VAS-score at 3 and 6 months
- At 6 months, only **DUROLANE** showed a significant reduction versus baseline in VAS-score (p=0.0001)

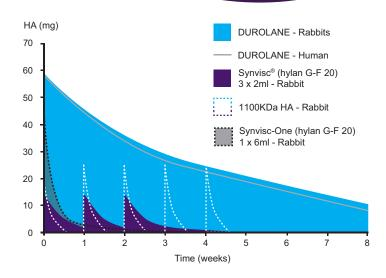


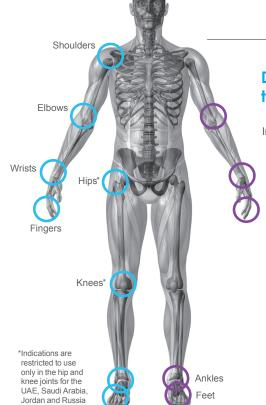


Powerful & Lasting Pain Relief.s

DUROLANE was designed as a single injection treatment?

- **DUROLANE** has a longer residence time¹⁰⁻¹³
- **DUROLANE** has a half-life of 28 days
 - Synvisc-One half-life: 8-10 days
 - Hyalgan half-life: 24 hours





DUROLANE is available in a 1 and a 3 ml syringe to enable treatment of large and small joints:*

Indications DUROLANE 3 ml () and DUROLANE SJ ()

References: 1. Leighton R, Åkermark C, Therrien R, et al. NASHA hyaluronic acid vs methylprednisolone for knee osteoarthritis: a prospective, multicentre, randomized, non-inferiority trial. Osteoarthritis Cartilage. 2014; 22: 17-25. 2. Arden NK, Åkermark C, Andersson M, Todman MG, Altman RD. A randomized salinecontrolled trial of NASHA hyaluronic acid for knee osteoarthritis. Current Medical Research & Opinion Vol. 2014; 30(2): 279-286.

3. McGrath AM, McGrath AM, Jessop ZM, et al. A Comparison of Intra-Articular Hyaluronic Acid Competitors in the Treatment of Mild to Moderate Knee Osteoarthritis. J Arthritis. 2013; 2:1. 4. Jurado MR, Fidalgo AE, Villar VR, Medina JM, Lopez BS. Factors Related with the Time to Surgery in Waiting-list Patients for Knee Prostheses. Reumatol Clin. 2013; 9(3): 148–155. 5. Conrozier T, Couris CM, Mathieu P, et al. Safety, efficacy and predictive factors of efficacy of a single intra-articular injection of non-animal-stabilized-hyaluronic-acid in the hip joint: results of a standardized follow-up of patients treated for hip osteoarthritis in dially practice. Arch Orthop Trauma Surg. 2009; 129: 843-86. Krocker D, Matziolis G, Tuischer J, et al. Reduction of arthrosis associated knee pain through a single intra-articular injection of synthetic hyaluronic acid. Rheumatol. 2006; 65: 327–331.

7. Altman RD, Åkermark C, Beaulieu AD, Schnitzer T. Efficacy and safety of a single intra-articular injection of non-animal stabilized hyaluronic acid (NASHA) for osteoarthritis and Cartilage. 2004; 12: 642–649. 8. Berg P, Olsson U. Intra-articular injection of non-animal stabilized hyaluronic acid (NASHA) for osteoarthritis of the hip: A pilot study. Clin Exp Rheumatol. 2004; 22(3): 300–6. 9. Agerup B, Berg P, Akermark C. Non-animal stabilized hyaluronic acid cid a new formulation for the treatment of osternitis. BioDrags. 2005;19(1):23–30. 10. Edsman K, Hjelm R, Larkner H, et al. Intra-articular Duration of Durolane after Single Injection into the Rabbit Knee. Cartilage. 2011; 2(4):384–388.

11. L

Summary of Indications for Use

DURQLANE (3ml): Symptomatic treatment of mild to moderate knee or hip osteoarthritis. In addition, DURQLANE has been approved in the EU for the symptomatic treatment associated with mild to moderate osteoarthritis pain in the ankle, shoulder, elbow, wrist, fingers, and toes. DURQLANE SJ (fml): Symptomatic treatment associated with mild to moderate osteoarthritis pain in the ankle, elbow, wrist, fingers, and toes. Both DURQLANE and DURQLANE and DURQLANE sJ are also indicated for pain following joint arthroscopy in the presence of osteoarthritis within 3 months of the procedure.

U.A.E., Saudi Arabia, Jordan, Hong Kong, Russia, Indonesia: DUROLANE (3ml): Symptomatic treatment of mild to moderate knee or hip osteoarthritis

Bioventus Coöperatief U.A. Taurusavenue 31 2132 LS Hoofddorp The Netherlands

You should not use DUROLANE if you have infections or skin disease at the injection site. DUROLANE has not been tested in pregnant or lactating women, or children. Risks can include transient pain, swelling and/or stiffness at the injection site. Full prescribing information can be found in product labeling, or at www.durolane.com.